		I 2004	_				CR	-Form-
			CHANG	E REQ	UES	Т		
ж	33	<mark>.107</mark> C	R <mark>CRNum</mark>	жrev	- #	Current vers	^{ion:} 6.1.0 [#]	
For <u>HELP</u>	on using t	this form,	see bottom of th	nis page or	look at	the pop-up text	over the # symbol	ols.
Proposed cha	nge affec	ts: UIC	C apps#	ME	Radio	Access Networ	k Core Netw	ork
Title:	ដ <mark>En</mark> l	nancemer	nts for the Funct	ional Archit	ecture (chapter		
Source:	¥ <mark>SA</mark>	3-LI						
Work item cod	/e:	C1-LI				Date: ೫	27-04-2004	
Category:	ж F					Release: ೫	Rel-6	
Category.		one of the	following categor	es:			the following releas	es:
		F (correct	tion)			2	(GSM Phase 2)	
			ponds to a correct	ion in an ear	lier relea		(Release 1996)	
			n of feature), nal modification o	f feature)		R97 R98	(Release 1997) (Release 1998)	
			al modification)	r leature)		R99	(Release 1990)	
	Deta	iled explan	nations of the above	/e categories	can	Rel-4	(Release 4)	
	be fo	und in 3GI	PP <u>TR 21.900</u> .			Rel-5	(Release 5)	
						Rel-6	(Release 6)	
Reason for ch	ango, ¥	For IMS	interception a c	orrespondi	oa fiaur	which gives	a generic overviev	N of
Reason for ch	ange. m						domain, is missing	
							nole section have	
		applied.				<u><u></u></u>		
_								
Summary of change:			oduce term IMS			list		
			rection of figure			afi au vacti a a		
		- Add	lition of figure 10	a: IIVIS Inter	cept co	niguration		
Consequence	sif ¥	Readers	s of the docume	nt mav be u	inaware	about the inte	ception impact	
not approved:			ning IMS.	,				
Clauses affect	<i>ted:</i>	3.2; 4						
	I	YN						
Other specs	ж		ther core specifi	cations	ж			
affected:	ማ		est specification		σο			
	l.		&IVI Specificatio	15				
Other comme	nts: ೫		&M Specification	15				

*** FIRST MODIFICATION ***

3.2 Abbreviations

For the purposes of the present document, the following abbreviations apply:

3GPP MS	3rd Generation Mobile Communication System					
3G GGSN	3rd Generation Gateway GPRS Support Node					
3G GSN	3rd Generation GPRS Support Node (GGSN/SGSN)					
3G MSC	3rd Generation Mobile Switching Center					
3G SGSN	3rd Generation Serving GPRS Support Node					
3G UMSC	3rd Generation Unified Mobile Switching Centre					
ADMF	Administration Function					
CC	Content of Communication					
DF	Delivery Function					
ECT	Explicit Call Transfer					
GPRS	General Packet Radio Service					
HI	Handover Interface					
IA	Interception Area					
ICEs	Intercepting Control Elements (3G MSC Server, 3G GMSC Server, P-CSCF, S-CSCF, SGSN,					
	GGSN)					
IMS	IP Multimedia Core Network Subsystem					
INEs	Intercepting Network Elements (,3G MSC Server, 3G GMSC Server, P-CSCF, S-CSCF, SGSN, GGSN, MGW)					
IP	Internet Protocol					
IRI	Intercept Related Information					
LDI	Location Dependent Interception					
LEA	Law Enforcement Agency					
LEMF	Law Enforcement Monitoring Facility					
RA	Routing Area					
RAI	Routing Area Identity					
SAI	Service Area Identity					
TEL URL	"tel" URL, as defined in [9]					

*** SECOND MODIFICATION ***

4 Functional architecture

The following figures contain the reference configuration for the lawful interception. The circuit-switched configuration is shown in figure 1a. The packet-switched configuration is shown in figure 1b. Intercept configurations for HLR and IMS are shown in figures 1c and 1d. The various entities and interfaces are described in more detail in the succeeding subclauses.

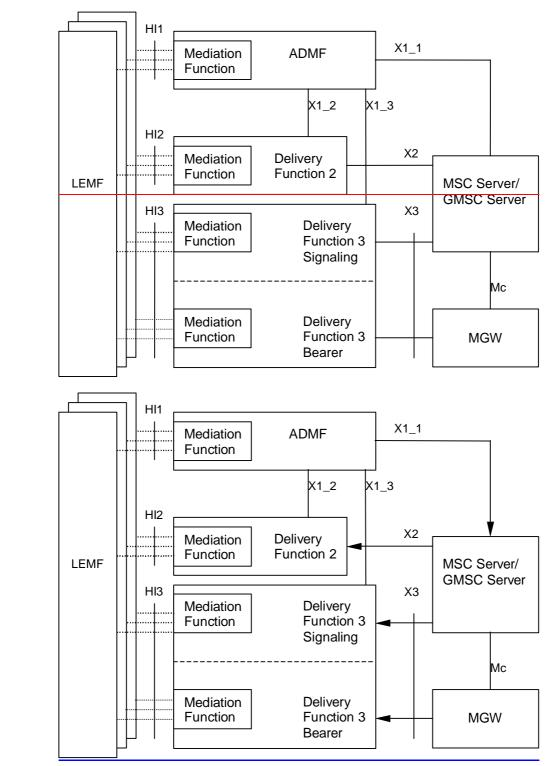


Figure 1a: Circuit switched intercept configuration

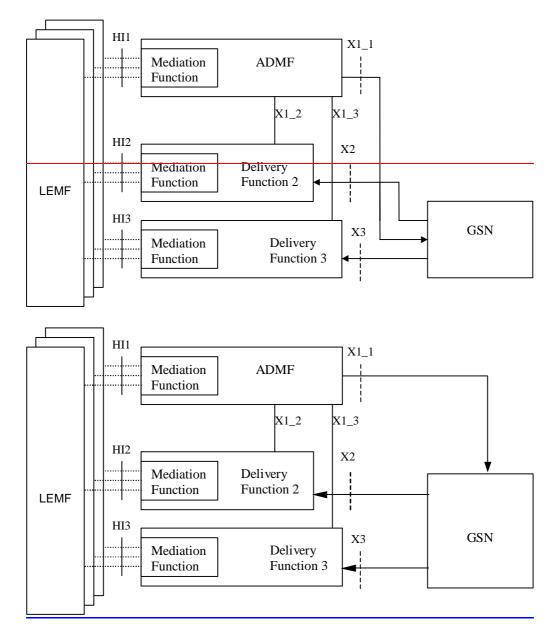
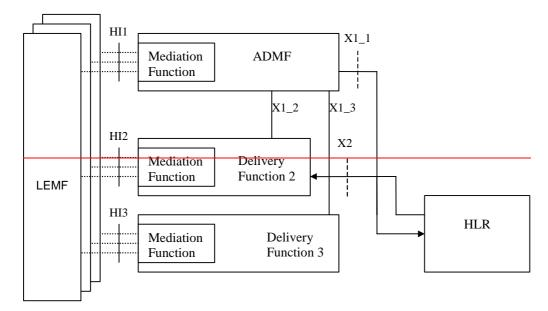


Figure 1b: Packet Switched Intercept configuration



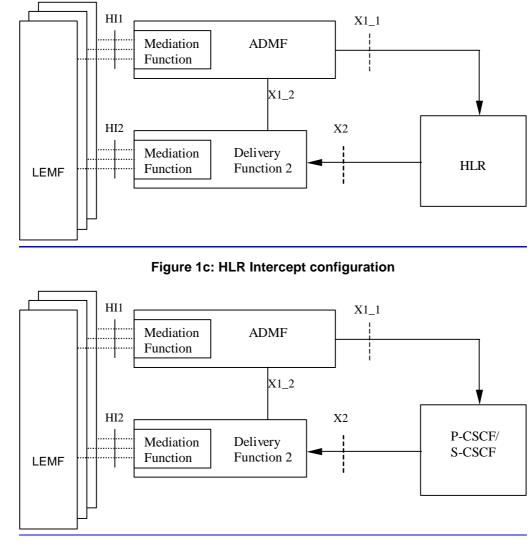


Figure 1d: IMS-CSCF Intercept configuration

The reference configuration is only a logical representation of the entities involved in lawful interception and does not mandate separate physical entities. This allows for higher levels of integration.

Regional Mediation Functions, which may be transparent or part of the administration and delivery functions, are used to convert information on the HI1, HI2 and HI3 interfaces in the format described in various national or regional specifications. For example, if ES 201 671 or J-STD-25 is used, then the adaptation to HI1, HI2 and HI3 will be as defined in those specifications.

DF3 is responsible two primary functions:

- Bearer Transport for the intercepted product.

HI3 is the interface towards the LEMF. It must be able to handle the signalling and the bearer transport for the intercepted product. LEMF can be located within the 3G network or can be in any other network.

There is one Administration Function (ADMF) in the network. Together with the delivery functions it is used to hide from the 3G ICEs that there might be multiple activations by different Law Enforcement Agencies (LEAs) on the same target. The administration function may be partitioned to ensure separation of the provisioning data from different agencies.

The HI2 and HI3 interfaces represent the interfaces between the LEA and two delivery functions. The delivery functions are used:

to distribute the Content of Communication (CC) to the relevant LEA(s) via HI3 (based on IAs, if defined).

See the remaining sections of this document for definitions of the X1_1, X1_2, X1_3, X2 and X3 interfaces.

Interception at the Gateways is a national option.

For figure 1a DF3 is responsible two primary functions:

- Call Control (Signalling) for the Content of Communication (CC); and
- Bearer Transport for the CC.

HI3 is the interface towards the LEMF. It must be able to handle the signalling and the bearer transport for CC. LEMF can be located within the 3G network or can be in any other network.

For figure 1a and 1b the HI2 and HI3-interfaces represent the interfaces between the LEA and two delivery functions. The delivery functions are used:

- to distribute the Intercept Related Information (IRI) to the relevant LEA(s) via HI2 (based on IAs, if defined);

- to distribute the Content of Communication (CC) to the relevant LEA(s) via HI3 (based on IAs, if defined).

For figures 1c and 1d the HI2 interface represents the interface between the LEA and the delivery function. The delivery function is used to distribute the Intercept Related Information (IRI) to the relevant LEA(s) via HI2.

NOTE 1: With reference to fig. 1c, CC interception does not apply to HLR.

NOTE 2: For IMS, figure 1d relates to the provision of IRI for SIP messages handled by the CSCF. Interception of CC for this case can be done at the GSN under a separate activation and invocation, according to the architecture in Figure 1b (see also section 7.A.1).