## Tdoc **# S3-04248**

										CR-Form-v7	
			CEI					LCT			
PSEUDO CHANGE REQUEST											
¥ -	ГС	22 246	СD	CRNum	жrev	,	ж	Current vers	ion: 1.1.0	ж	
	10	JJ.240	GN	CIVINUIII	#1CV						
For <b>HELP</b> o	n	ning this for	m 00/	a hottom of thi	0 0000	or look	ot tha	non un toxt	over the 9 a	umbolo	
For <u>HELP</u> of	nus	sing this for	m, see		s page c		attrie	pop-up lexi	over the њ S	ymbols.	
Proposed chang	ge a	ffects: L	JICC a	apps# 🗙	ME	X Rad	lio Ac	cess Networ	k Core I	Vetwork	
					-						
<b>T</b> :41	0.0				4						
Title:	ж	CR on MBI	VIS Ke	<mark>y Managemen</mark>	it proced	ures					
Source:	ж	AXALTO,	Com								
Source.	መ	AALIO,	Geni	Jus, 005							
Work item code	: <b>ж</b>	MBMS						Date: ೫	08/04/2004		
Category:	ж	С						Release: #	Rel-6		
				owing categorie	s:				the following r		
		<b>F</b> (corr							(GSM Phase 2		
				ds to a correctio	on in an e	earlier re	lease,		(Release 1990		
		<b>B</b> (add	lition o	f feature),				R97	(Release 199)	7)	
				modification of	feature)			R98	(Release 1998	3)	
		D (edit	torial m	odification)				R99	(Release 1999	9)	
Detailed explanations of the above categories can							Rel-4	(Release 4)			
				SPP <u>TR 21.900</u> .				Rel-5	(Release 5)		
								Rel-6	(Release 6)		
									. /		

#### Reason for change: # MBMS key management has not been specified

Summary of change	UICC-based solution as MBMS key management					
Consequences if not approved:	₩.					
Clauses affected:	ж <mark>6</mark>					
Other specs affected:	Y       N         X       Other core specifications       %         X       Test specifications       %         X       O&M Specifications					
Other comments:	ж					

#### **Copyright Notification**

No part may be reproduced except as authorized by written permission. The copyright and the foregoing restriction extend to reproduction in all media.

© 2003, 3GPP Organizational Partners (ARIB, CCSA, ETSI, T1, TTA, TTC). All rights reserved.

#### 

# 2 References

The following documents contain provisions which, through reference in this text, constitute provisions of the present document.

- References are either specific (identified by date of publication, edition number, version number, etc.) or non-specific.
- For a specific reference, subsequent revisions do not apply.
- For a non-specific reference, the latest version applies. In the case of a reference to a 3GPP document (including a GSM document), a non-specific reference implicitly refers to the latest version of that document *in the same Release as the present document*.
- [1] 3GPP TR 21.905: "3rd Generation Partnership Project; Technical Specification Group Services and System Aspects; Vocabulary for 3GPP Specifications".
- [2] 3GPP TS 22.146: "3rd Generation Partnership Project; Technical Specification Group Services and System Aspects; Multimedia Broadcast/Multicast Service; Stage 1".
- [3] 3GPP TS 23.246: "3rd Generation Partnership Project; Technical Specification Group Services and System Aspects; Multimedia Broadcast/Multicast Service (MBMS); Architecture and functional description".
- [4] 3GPP TS 33.102: "3rd Generation Partnership Project; Technical Specification Group Services and System Aspects; 3G Security; Security architecture".
- [5] 3GPP TS 22.246: "3rd Generation Partnership Project; Technical Specification Group Services and System Aspects; Stage 1; MBMS User Services".
- [6]3GPP TS 31.115: "3rd Generation Partnership Project; Technical Specification Group Terminals;<br/>Secured packet structure for (U)SIM Toolkit applications".
- [7]
   3GPP TS 31.116: "3rd Generation Partnership Project; Technical Specification Group Terminals; Remote APDU Structure for (U)SIM Toolkit applications".

## 6 Security mechanisms

## 6.1 Authentication and authorisation of a user

Editor's note: this section will contain the details of how a user joins a particular Multicast Service

## 6.2 Key update procedure

## 6.2.1 Overview

The multicast data of a specific MBMS service is protected by a MBMS Traffic Key (MTK). MTKs are derived from MBMS Service Keys (MSK), which are securely stored in the UICC.

MSK keys are never revealed in clear outside the UICC but are used with the appropriate security functions to derive the MTK (see Protection of the transmitted traffic section). MSK keys are common to all the subscribers of a particular MBMS bearer service. Hence, for security reasons, a mechanism is defined to enable frequent renewals of MSK.

MSK keys are distributed to the UICC prior to service following the administrative procedures described in the following chapter.

MBMS User Key (MUK) are used to protect MSK delivery to the UICC. MUK are different for each subscriber.

Note: MUK provision is out of the scope of this document and may likely be performed at personalization stage or by remote management.

## 6.2.2 Administrative procedures

The UICC is provisioned with several MBMS key sets to store MSK keys and several files containing other MBMS related data (e.g. MBMS\_ID, MTK\_SEQp...)

For each MBMS key set a MUK is provisioned in the UICC.

The BMSC is responsible for updating the MSK keys of the UEs that are subscribed to a particular MBMS bearer service before that the particular updated MSK is used. The mechanisms to perform these key updates are described in the following subsections distinguishing two different cases: Network initiated and UE initiated key updates.

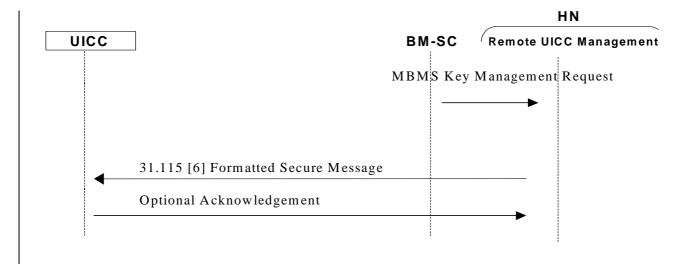
Note: These administrative procedures do not apply exclusively to the MSK values but to any MBMS data related to a particular MBMS service which is stored in the UICC (e.g. MBMS\_ID)

#### 6.2.2.1 Network requested key update:

When the BMSC requests a MBMS Administrative Procedure it sends a MBMS key management request to the Remote UICC Management Entity. This request is then formatted into valid Remote APDUs for (U)SIM Toolkit applications as defined in [7]. The security mechanisms defined in [6] are used to perform the MBMS key/file remote management to the UICC. These security mechanisms provide authentication, message integrity, replay detection, sequence integrity and message confidentiality.

Editor's Note: Interface between BMSC and the Remote UICC Management Entity is FFS.

The following flow shows this procedure:



#### Figure 2: Key Administrative procedure to the UICC.

Note: MUK used in the roaming case may correspond to a key set in the UICC different of those used in the non-roaming case.

Note: The mechanisms to provide MUK confidentiality between the Home and Visited PLMNs is out of the scope of this specification.

#### 6.2.2.2 UE Initiated Request

Once a UE has joined a multicast service, the <u>UEME</u>-should-may fail try-to get the MTSK that will be used to 'protect' the data transmitted as part of this multicast service (e.g. the user's UICC has not a correct MSK corresponding to this service). The ME may notice it by inspecting the MBMS related files in the UICC. Alternatively, this can be indicated by the UICC once failing to derive the MTK corresponding to a particular service. If the UE fails to get hold of the MSK or receives confirmation that no updated MSK is necessary or available at this time, then, unless the UE has a still valid, older MSK, the UE shall leave the MBMS user service. The UE may then try tries to get\_request the MSK using the second-first message in the below flow.

UE

BM-SC

New MSK is needed
needed

Request Key Administrative Procedure

Key Administrative Procedure

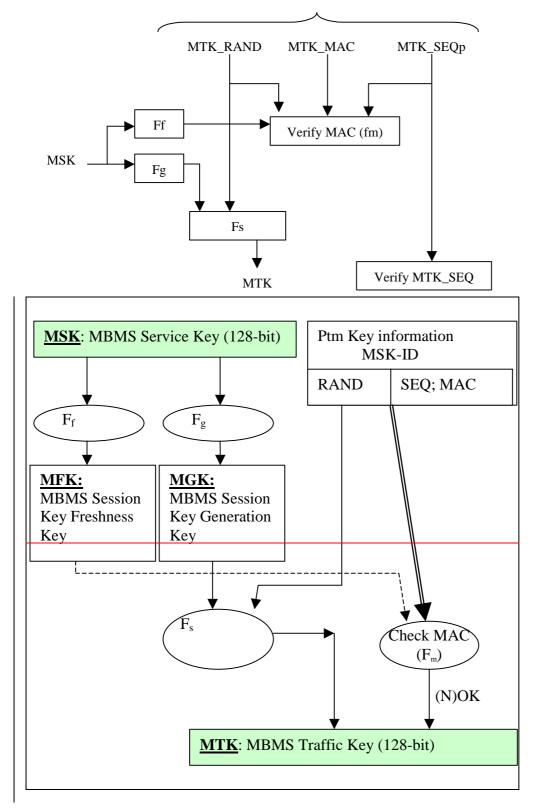
The BM-SC controls when the MSKs used in a multicast service are to be changed. The below flow describes how MSK changes are performed.

	UE	E BM-SC	
	•	New key available	
-		Request key	
		Deliver key / Request key rejection	
		Figure 4: UE initiated Key Management Request	
flow. If it is sen	t to all UEs,	at by the BM-SC to indicate that new MSKs are available. It is an optional messag , then the BM-SC should provide the rules to the UE for subsequent request for th ulticast service, to avoid simultaneous requesting from all the UEs.	~
Editor's note	time" to d the reques	le method for achieving the above is for the BM-SC to allocates different "request different UEs; such that when the UEs receive the new key available message, the st key message after the delay requested by the BM-SC. Alternatively it is possibl me methods suggested in S3-040059.	y shall send
receives the firs	<del>t message ir</del>	s <u>sent</u> used to request a MSK <u>management procedure</u> . This is sent by the UE wher n the flow and does not have the new MSK, or has just joined a multicasts service ive not have an MSK_MTK for that service.	1 it <del>either</del> 2 and <del>does</del>
Editor's Not -MBMS_ID -MSK_ID no -MTKSeque	not subscril ot available;		e following:
described in the	previous ca	request key message, the BM-SC should send out the appropriate MSK to the UE ase protected by the relevant means, or reject the UE's key request with an indicate eceiving the new MSK, the ME may retry to ask the UICC for the corresponding ter use.	tion of the
If the UE fails to the UE initiated		by management procedure after some delay, the UE shall leave this MBMS service becedure.	e or retry
Editor's note	e: If OTA is	s used to carry MSKs to the UICC, the following recommendations shall be follow	wed:
• OT	A should no	ot use DES in CBC mode,	
• The	e keys used	for the ptp transporting of MSK to the UICC shall not be shared among subscribe	ers,
• OT UIC		rely on the same keys for transporting MBMS data and other application data tow	vards the
Editor's note	the ad-hoo	is being considered as the method for carrying keys. Possible optimisations were p c in Antwerp (S3z030010). One identified issue was the possible need to terminat CC and/or terminal in the combined method. The use of MIKEY relates to the PT	te MIKEY

\*\*\*\*\*\*\*\*SECTION MOVED to 6.4 after 6.3 "Protection of the transmitted traffic"\*\*\*\*\*\*\*

# 6.43a MTK generation and validation at the UICC €

Editor's note: Either this clause or 6.3b will be removed once it is agreed how to generate MTK.



#### Figure 1: MTK Validation and Generation Function.

Editor's note: It is ffs whether the inputs to the function Fs can be optimized.

The ME will call the (*MTK Generation and Validation Function*) MGV-F that is realized as part of the ME or as part of the UICC. It is assumed that the MBMS service specific data, MSK and the sequence number <u>MTK\_SEQs</u>, have been previously stored within a secure storage (MGV Sthe UICC). This MGV S may be realized on the ME or on the UICC but for certain type of MBMS services the UICC shall be used as determined by the service provider. Both MSK and <u>MTK\_SEQs</u> were transferred to the <u>MGV\_SUICC</u> with the execution of the key update procedures as described in section 6.2. The initial value of <u>MTK\_SEQs</u> is determined by the service provider.

- When the ME receives {MSK\_<u>Key</u>-ID, <u>MTK</u>\_SEQp, <u>MTK</u>\_RAND, <u>MTK</u>\_MAC} from the ptm data stream, it shall give that information to the MGV-F. The MGV-F shall only deliver the MBMS Traffic Keys (MTK) to the ME if the ptm-key information is deemed to be fresh. How this shall be done is described below:
  - The MGV-F shall derive a key MFK (MBMS traffic key Freshness Key) from the MSK using a key derivation function  $F_f$ , and shall derive a key MGK (MBMS traffic key Generation Key) from the MSK using a key derivation function  $F_g$ .

The traffic key generation shall be performed in the following way:

The traffic key generation function  $F_s$  uses <u>MTK</u> RAND and the key MGK as input to produce MBMS Traffic key MTK.

The freshness check shall be performed in the following way:

Using a keyed MAC function f<sub>m</sub> with the inputs <u>MTK\_SEQ</u>, <u>MTK\_RAND</u> and the key MGK, a MAC is calculated. This MAC is compared with the one <u>MTK\_MAC</u> received from the ptm key information. If the MAC defers then the MGV-F will indicate a failure to the ME. If the MAC is equal then the MGV-F shall compare the received <u>MTK\_SEQ</u> from the ptm key information with the stored <u>MTK\_SEQs</u>. If <u>MTK\_SEQp</u> is greater than <u>MTK\_SEQs</u> than the MGV-F shall update <u>MTK\_SEQs</u> with <u>MTK\_SEQp</u> value and start with the generation of MTK. If <u>MTK\_SEQp</u> is equal or lower than <u>MTK\_SEQs</u> then the MGV-F shall indicate a failure to the ME.

# 6.43b MTK generation and validation at the UICC €

Editor's note: Either this clause or 6.3a will be removed once it is agreed how to generate MTK

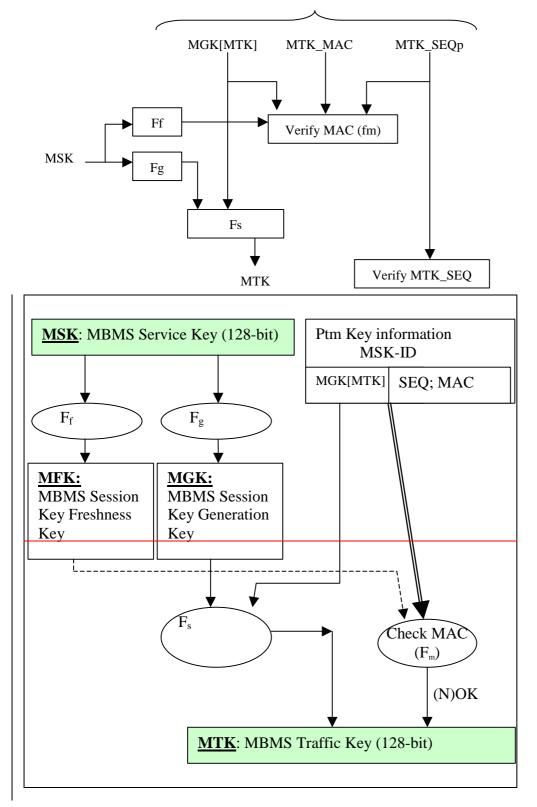


Figure 2: MTK Validation and Generation Function.

The ME will call the (*MTK Generation and Validation Function*) MGV-F that is realized as part of the ME or as part of the UICC. It is assumed that the MBMS service specific data, MSK and the sequence number <u>MTK\_SEQs</u>, have been stored within a secure storage (MGV Sthe UICC). This MGV S may be realized on the ME or on the UICC but for certain type of MBMS services the UICC shall be used as determined by the service provider. Both MSK and <u>MTK\_SEQs</u> were transferred to the <u>MGV SUICC</u> with the execution of the key update procedures as described in section 6.2. The initial value of <u>MTK\_SEQs</u> is determined by the service provider.

When the ME receives {MSK\_K-Key-ID, MTK\_SEQp, MGK[MTK], MTK\_MAC} from the ptm data stream, it shall give that information to the MGV-F. The MGV-F shall only deliver the MBMS Traffic Keys (MTK) to the ME if the ptm-key information is deemed to be fresh. How this shall be done is described below:

The MGV-F shall derive a key MFK (MBMS traffic key Freshness Key) from the MSK using a key derivation function  $F_f$ , and shall derive a key MGK (MBMS traffic key Generation Key) from the MSK using a key derivation function  $F_g$ .

The traffic key generation shall be performed in the following way:

The traffic key decrypt function F<sub>s</sub> decrypts the received MGK[MTK] to obtain MTK.

The freshness check shall be performed in the following way:

Using a keyed MAC function  $f_m$  with the inputs <u>MTK\_SEQ</u>, <u>RANDMGK[MTK]</u> and the key MGK, a MAC is calculated. This MAC is compared with the one <u>MTK\_MAC</u> received from the ptm key information. If the MAC defers then the MGV-F will indicate a failure to the ME. If the MAC is equal then the MGV-F shall compare the received <u>MTK\_SEQ</u> from the ptm key information with the stored <u>MTK\_SEQ</u>s. If <u>MTK\_SEQ</u>p is greater than <u>MTK\_SEQ</u>s than the MGV-F shall update <u>MTK\_SEQ</u>s with <u>MTK\_SEQ</u>p value and start with the generation of MTK. If <u>MTK\_SEQ</u>p is equal or lower than <u>MTK\_SEQ</u>s then the MGV-F shall indicate a failure to the ME.

# 6.<u>34</u> Protection of the transmitted traffic

The data transmitted to the UEs is protected by a symmetric key (an MTK) that is shared by the BM-SC and UEs that are accessing the MBMS service. The protection of the data is applied by the BM-SC. In order to determine which key was used to protect the data an <u>KeyMTK</u>ID is included with the protected data. The <u>KeyMTK</u>ID will uniquely identify the MSK and contain other information needed to calculate the MTK.

MTK\_ID is composed of the following fields (MBMS\_ID, MSK\_ID, MTK\_RAND, MTK\_SEQ, MTK\_MAC) where:

-MBMS ID : Identifies the MBMS service.

-MSK\_ID : Identifies the high level key (MSK) to be used to derive the MTK

-MTK\_RAND: Value used in the MSK Validation and Generation Function

-MTK SEQp: Sequence Number to be used in the MSK Validation and Generation Function

-MTK\_MAC: MAC value to be used in the MSK Validation and Generation Function

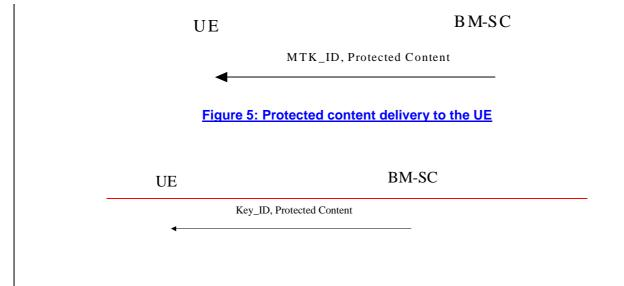
Editor's not MTK\_RAND may become MGK[MTK] depending on the selection for MGV-F.

If the <u>UICC</u> does not have the MSK indicated by MTK\_ID, then the ME should fetch the MSK using the methods discussed in the clause 6.2. The MTK is derived according to the methods described in clause 6.3.

If the ME does not have the MTK indicated by MTK\_ID, then the ME should fetch MTK invoking the Retrieve MTK request as described in 6.3.1

Note: including the <u>KeyMTK\_ID</u> with the protected data stops the UE trying to decrypt and render content for which it does not have the MTSK.

The below flow shows how the protected content is delivered to the UE



## 6.3.1 MTK request to the UICC

If the ME does not have the MTK indicated by MTK ID, it shall ask the UICC to retrieve it using the *Retrieve MTK* request as shown in the following figure:

UICC

ME

#### Retrieve MTK request MBMS\_ID || MSK\_ID|| MTK\_RAND || MTK\_SEQ|| MTK\_MAC

Retrieve MTK response MTK

#### Figure 6: MTK retrieval from the UICC

Editor's not MTK\_RAND may become MGK[MTK] depending on the selection for MGV-F.

The UICC will first search the MSK corresponding to the MBMS\_ID, MSK\_ID pair.

If the UICC does not have the high level key (MSK) indicated by MSK ID, then it shall indicate it to the ME with a corresponding status condition. The UE should then fetch the high level key using the methods discussed in the previous clause (clause 6.2).

If a correct MBMS\_ID, MSK\_ID pair is found in the UICC, then, the UICC computes the MTK Generation and Validation Function (MGV-F) using MTK\_RAND, MTK\_SEQ and MTK\_MAC as input values (as described in the following chapter).

As a result, the ME retrieves the corresponding MTK.

After using an MTK to decrypt protected traffic, the UE deletes any older MTK for this multicast service.

Editor's note: this section may contain several protection methods.

Editor's note: if SRTP is chosen, the master key identifier can be used to indicate the current MBMS key whichever key management method is chosen